DT-B DASH PREMIUM TIE-DOWN KIT (pair) INSTRUCTIONS



Thank you for purchasing our DT-B Premium Tie-Down Kit

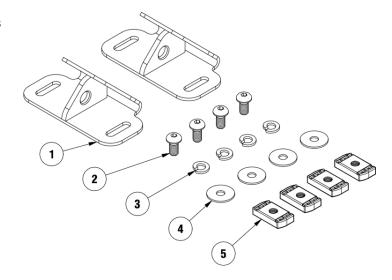
These tie-down brackets are designed to mount to your DASH Roof Rack or other compatible platform roof racks like the Rhino-Rack Pioneer and Yakima LockNLoad.

All supplied components are made from durable 300-series stainless steel to ensure the product's longevity.

If you have any questions regarding your installation that aren't addressed in this manual, please get in touch with us at Sales@dashoffroad.com.au

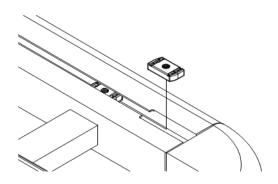
Kit Contents:

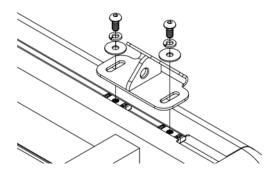
- 2x TDB Tie-Down Brackets
- 4x Button Head Screws
- 4x Spring Washers
- 4x Flat Washers
- 4x Channel Nuts



Slide Channel Nuts (5) into your platform

Attach brackets using screws, spring and flat washers ensure they are fully tightened

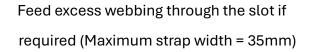


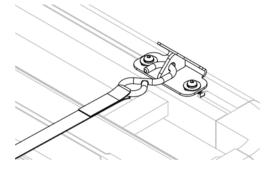


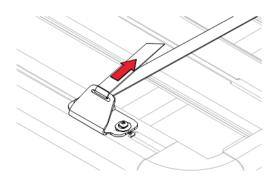
DT-B DASH PREMIUM TIE-DOWN KIT (pair) INSTRUCTIONS



Use Tie-Down Bracket center plate to attach Ratchet Strap 'S'-Hook (Maximum hook diameter = 11mm)







Warning: This kit is intended for load restraint only

Do not use for lifting, recovery, or any other purpose

Be aware of both your vehicle & your roof rack load limits on & off-road before use.

Note: Use all washers provided to avoid bolt contacting slot base

Use mounting slots to adjust bracket position if required